

Austrian Society for Cytometry [&] Swiss Cytometry Society

AlpenFlow 2017

9. – 11. November 2017







Location: Kongress & TheaterHaus Bad Ischl Kurhausstraße 8 A-4820 Bad Ischl

Thursday, 9.11.2017

07:30 - 08:30 **Registration**

08:30 – 12:00 Workshops I & II of the Main Sponsors of the OEGfZ (3 in parallel)

08:30 – 10:00 Workshop I

1. Innovations from BD Life Sciences Biosciences

Polychromatic Flow Cytometry using the new BD FACSymphonyTM analyser: Panel design and challenges in data interpretation Cell sorting simplified with the new BD FACSMelodyTM sorter Enhancing standardization of data and inter-laboratory cooperation with the new BD FACSLyricTM

2. Biolegend

Biolegend - Committed to enabling superior multicolor flow cytometry

10:00 - 10:30 Break

10:30 – 12:00 Workshop II

1. Beckman Coulter

Harmonization, standardization and quality control in multicolor flow cytometry - Standardization vs. Innovation

Ulrich Sack, Universität Leipzig, Germany

2. Miltenyi Biotec

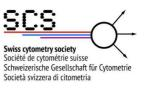
Analysis of antigen-specific T cells Petra Bacher, Charité, Berlin & Anne Richter, Miltenyi Biotec GmbH, Germany

3. Merck

Imaging flow cytometry enhances the quantification of NF-kB translocation

12:00 – 13:30 Lunch & Registration





13:30 – 18:30 Workshops III – V (2 in parallel)

14:00 – 15:30 Workshops III

1. Quality Control

Validation and QC in Cytometry Claudia Dumrese, Zurich, Switzerland & Karl Schrattbauer, Vienna, Austria

2. Cell Sorting Principles and Tips Dieter Printz, Vienna, Austria & Matthias Schiemann, Munich, Germany

15:30 - 15:45 Break

15:45 – 17:15 Workshops IV

1. Hematology

Integrative case studies in hematology Angelika Hammerer-Lercher, Aarau & Ulrike Bacher, Bern, Switzerland

2. CyToF

Mass cytometry investigation of cellular compartments: unexpected findings and new subset discovery enabled

Tomas Kalina, Prague, Czech Republic

17:15 – 17:30 Break

17:30 – 19:00 Workshops V

1. 3D Cell Cultures

3D cell cultures and visualisation by flow cytometry Beate Rinner, Graz, Austria & UPM – The Bioforce Company

2. Multicolour

Multicolour, FMO and Data spreading Dieter Printz, Vienna, Austria & Sieghart Sopper, Innsbruck, Austria

19:30 – 21:30 Get together – Kongress & TheatherHaus Bad Ischl

The get together is musically accompanied by the group **JASMIN**





Friday, 10.11.2017

8:30 - 8:45	Opening of the AlpenFlow Presidents of the Austrian Society for Cytometry & Swiss Cytometry Society
8:45 - 9:25	<i>Key note lecture</i> – 21 st Century Cytometry: Why Flow Can't Climb Every Mountain <i>Howard Shapiro, West Newton, MA, USA</i>
9:25 - 10:05	Complex cellular profiling with mass cytometry - hurdles to overcome towards wider adoption <i>Vinko Tosevski, Zurich, Switzerland</i>
10:05 - 10:30	Break
10:30 - 11:10	Leukemia diagnostics: An integrative approach Torsten Haferlach, Munich Germany
11:10 - 11:50	Flow cytometry in multi-center studies Kamila Czechowska-Kusio, Geneva, Switzerland
11:50 - 12:30	Multicolor Flow – 17 colors are not enough Martina Sykora, Vienna, Austria
12:30 - 13:30	Lunch
13:30 - 14:10	Identification of lymphocytes' subsets abnormalities found in a pilot cohort of 96 patients with Primary Immunodeficiency <i>Tomas Kalina, Prague, Czech Republic</i>
14:10 - 14:35	Primary Immunodeficiencies - inborn errors of the immune system - diagnostic chances & limits of cytometry <i>Elisabeth Förster-Waldl, Vienna, Austria</i>
14:35 - 15:00	Advanced diagnosis of common variable immunodeficiency (CVID) Michaela Fux, Bern, Switzerland
15:30 - 16:00	Break
16:00 - 16:25	Phenotypically and genotypically precise characterization of a new established NRAS mutated melanoma cell line <i>Beate Rinner, Graz, Austria</i>
16:25 - 16:50	Imaging flow – "Skin deep" - Applications of imagestream technology in dermatological research <i>Florian Gruber, Vienna, Austria</i>





16:50 – 17:15 Metabolic configurations of single cells within complex tissue microenvironments *Arvand Haschemi, Vienna, Austria*

- 17:15 18:00 Surprise lecture
- 20:00 23:00 Common Dinner in the Cafe-Restaurant Zauner pre-registration required fee applies 25€

Samstag, 11.11.2017

9:00 – 12:15 Workshops VI & VII (2 in parallel)

9:00 - 10:30 Workshop VI

1. Flow Cytometry

Pitfalls and Troubleshooting Heimo Strohmaier, Graz, & Andreas Spittler, Vienna, Austria & Angelika Hammerer-Lercher, Aarau, Switzerland

2. Multicolor

Multicolour, FMO and data spreading Dieter Printz, Vienna, Austria & Sieghart Sopper, Innsbruck, Austria

3. Zellkraftwerk - ChipCytometry

Future markers on past samples - unlimited biomarker analysis on precious samples with ChipCytometry

Nancy Stanslowski & Christoph Enz

10:00 - 10:45 Break

10:45 – 12:15 Workshop VII

1. TissueGnostics - TissueFAXS

"StrataQuest: Image Cytometry Powered by the Champion" TissueGnostics' image cytometry software StrataQuest won the first place at the Slide Scanner Contest 2016, discipline Image Analysis. In this workshop various applications in tumour biology, immunology, neurology, stem cell research and others will be addressed.

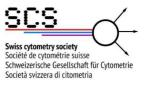
2. Cytognos

Infinicyt 2.0, Embrace next generation flow - Primary immunodeficiencies

3. Life Technologies GmbH

The Evolution of Intracellular Flow Cytometry - from Protein to RNA analysis.





Organisation:

Ulrike Bacher Inselspital Bern, University Clinic for Hematology and Hematology Center Laboratory, Bern, Switzerland

Paula Fernandez Kantonsspital Aarau, Institute of Laboratory Medicine, FACS/Stemcell-Laboratory, Aarau, Switzerland

Angelika Hammerer-Lercher Institute of Laboratory Medicine, Aarau, Switzerland

Dieter Printz Children's Cancer Research Institute, Vienna, Austria

Sieghart Sopper Medical University Innsbruck, Core Facility Flow Cytometry, Innsbruck, Austria

Andreas Spittler Medical University of Vienna, Core Facility Flow Cytometry & Surgical Research Laboratories, Vienna, Austria

Approbation:

The conference of the "Austrian Society for Cytometry" (9-11.11.2017) is approved for the Diploma Training Program of the *ÖÄK* with **18 Medical DFP Points** and by *biomed austria - Austrian Professional Association of Biomedical Analysts* with **60 CPD points**.

Invited Speaker:

Bacher, Petra

Charité - University Medicine Berlin, Department of Cellular Immunology, Clinic for Rheumatology and Clinical Immunology, Berlin, Germany

Bacher, Ulrike

Inselspital Bern, University Clinic for Hematology and Hematology Center Laboratory, Bern, Switzerland

Czechowska-Kusio, Kamila

Genevea, Switzerland

Dirks, Jan

University Hospital Basel, Flow Cytometry Facility, Basel, Switzerland

Dumrese, Claudia

University of Zurich, Flow Cytometry Facility, Zurich, Switzerland

Förster-Waldl, Elisabeth

Medical University of Vienna, Department of Pediatrics & Adolescent Medicine, Division of Neonatology, Vienna, Austria

Fux, Michaela

University Hospital Bern, University Institute of Clinical Chemistry, Bern, Switzerland

Gruber, Florian

Medical University Vienna, Department of Dermatology, Division for Biology and Pathobiology of the Skin, Vienna, Austria

Haferlach, Torsten Munich Leukemia Laboratory, Munich, Germany

Hammerer-Lercher, Angelika Institute of Laboratory Medicine, Aarau, Switzerland

Haschemi, Arvand

Medival University of Vienna, Clinical Institute of Medical and Chemical Laboratory Diagnosis, Vienna, Austria

Kalina, Tomas Charles University of Prague, Prague, Czech Republic

Printz, Dieter Children's Cancer Research Institute, Vienna, Austria

Rinner, Beate Medical University Graz, Core Facility Alternative Biomodels & Preclinical Imaging, Graz, Austria

Sack, Ulrich University of Leipzig, Leipzig, Germany

Schiemann, Matthias Technical University Munich, Institute of Medical Microbiology, Immunology & Hygiene, Munich, Germany

Schrattbauer, Karl Sozialmedizinisches Zentrum Ost – Donauspital, Institute for Laboratory Medicine, Vienna, Austria

Shapiro, Howard Cytometry Laboratory, West Newton, MA, USA

Sopper, Sieghart Medical University Innsbruck, Core Facility Flow Cytometry, Innsbruck, Austria

Spittler, Andreas

Medical University of Vienna, Core Facility Flow Cytometry & Surgical Research Laboratories, Vienna, Austria

Strohmaier, Heimo Medical University Graz, Core Facility Flow Cytometry, Graz, Austria

Sykora, Martina Boehringer-Ingelheim, Vienna, Austria

Tosevski, Vinko University of Zurich, Mass Cytometry Facility, Zurich, Switzerland





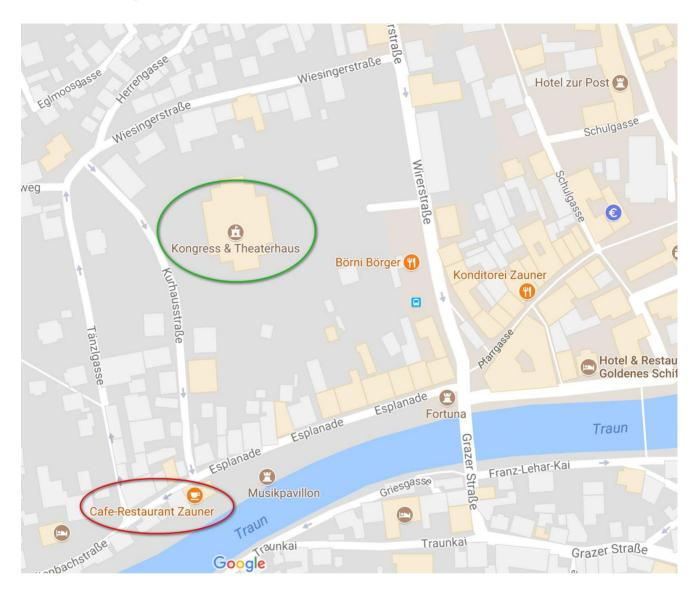








The **joint dinner** for pre-registered participants takes place in the **"Cafe-Restaurant Zauner"**, Hasnerallee 2 (Esplanada), 4820 Bad Ischl (red circle).



Imprint:

Austrian Society for Cytometry c/o Vienna Medical Academy for Medical Education and Research Alserstraße 4, 1st courtyard, 1090 Vienna Phone: +43 (1) 405 13 83 - 21, Fax: +43 (1) 407 82 74 E-mail: ds@medacad.org

Version of 13.09.2017, subject to any changes